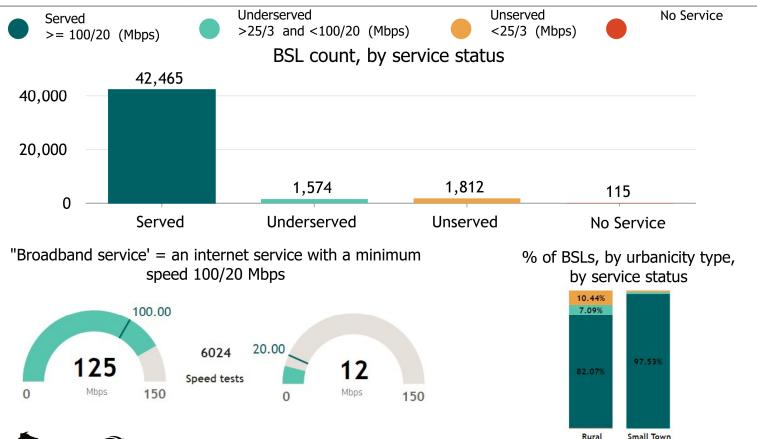
Walworth County Total BSLs 45,966 Underserved, Unserved and No Service Count 3,501 Source: FCC Broadband Data Collection BSL Service Status as of June 30, 202 Image: Collection BSL Service Count Image: Collection BSL Service Count 3,501

Explore the Broadband Planning Map at https://maps.psc.wi.gov/apps/WisconsinBroadbandPlanningMap/

Wisc Ninsin



Note: For counties having 100% BSL in the same urbanicity type only one bar is displayed.

Wisconsin Broadband- Enforceable Funding Commitment

Walworth County



45,966

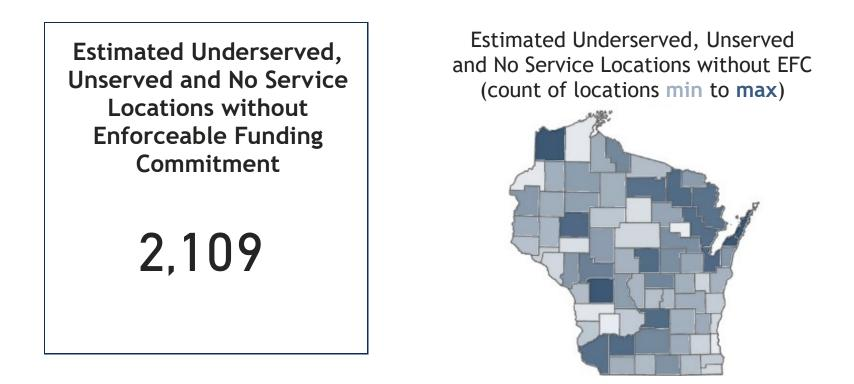
Count of Total BSLs

3,501

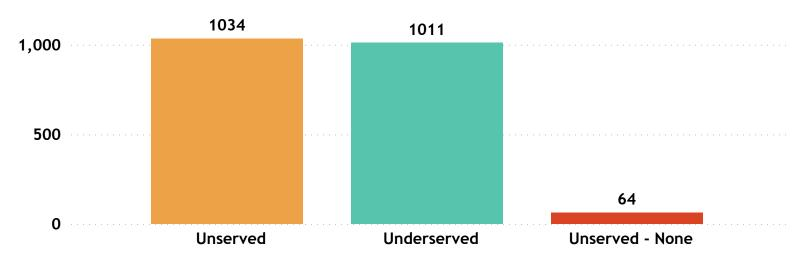
Count of Underserved, Unserved, and No Service BSLs

Source: FCC Broadband Data Collection BSL Service Status as of June 30, 2023

"Enforceable Funding Commitment", (EFC) for the purposes of BEAD is any "in progress" award that will build service of at least 100/20 to all locations by either a wireline cable or fiber connection, or a licensed fixed wireless connection. This includes a subset of state awards, all ARPA awards, all USDA Reconnect awards, RDOF, and E-ACAM.



Estimated Underserved, Unserved, and No Service locations without EFC







Wisconsin Broadband- Internet Service Providers

Walworth County

FCC service as of December 31, 2022

ISP ▲

AT&T Inc Be/Sh - Sharon Telephone Company Bertram Internet Brightspeed **Bug Tussel Wireless LLC** CenturyLink (owned by Lumen) **Charter Communications Inc** Consolidated Communications, Fidium Edge Broadband Ethoplex e-vergent Frontier Geneva On-Line Hoyos Consulting, LLC LiteWire **Rise Broadband TDS Telecom** T-Mobile US United States Cellular Corporation Verizon





20

Wisconsin Broadband Affordability- Plan Cost

'Broadband service' = an internet service with a minimum speed 100/20 Mbps

ISPs in Wisconsin: 126

ISPs in Walworth County: 20

State Minimum Broadband Monthly Price Range \$ 49.95 - \$ 156.50

State Average of Minimum Broadband Price/ Month \$64.85

WI Household (HH) Median Income \$67,080

> AFFORDABILITY CRITERIA: 1.17% of Household Income

HH annual income- range (\$)	Broadband Plan* monthly cost
less than \$15K	less than \$15
\$15K - \$24K	\$15 - \$24
\$25K - \$39K	\$25 - \$38
\$40K - \$54K	\$39 - \$52
\$55K - \$69K	\$53 - \$67
\$70K - \$84K	\$68 - \$81
\$85K - \$99K	\$82 - \$96
\$100K - \$150K	\$97 - \$146
\$150K+	\$147+

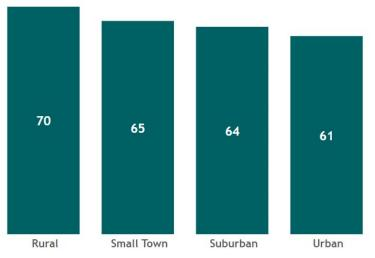
* Broadband plan: is a plan providing internet service of a minimum speed of 100/20Mbps

The commonly accepted Broadband cost-burden threshold's income (see worldwide affordability target by 2025)





WI Average Minimum Broadband Price Month (in \$) by Urbanicity



Source: Service offerings from ISPs representing 2,200 price offerings across all counties.

Walworth County

Average of Minimum Broadband Price/ Month

\$ 63.00

Walworth County

Household (HH) Median Income

66,034

Wisconsin HHs: 2,401,818

Walworth County HHs: 41,414