

Note: For counties having 100% BSL in the same urbanicity type only one bar is displayed.

## Wisconsin Broadband- Enforceable Funding Commitment

# Pepin County





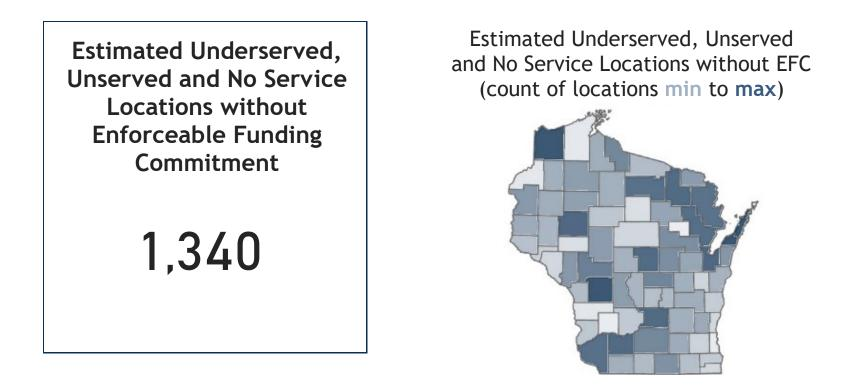
Count of Total BSLs

1,643

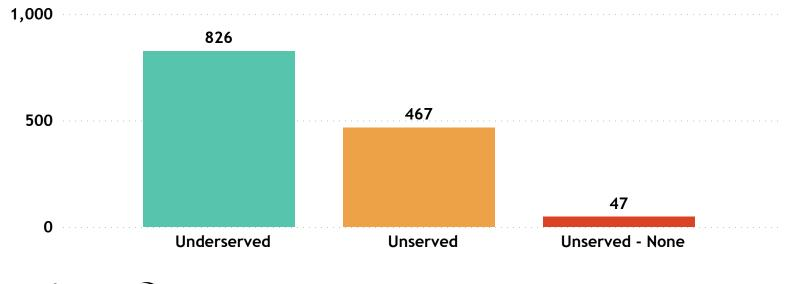
Count of Underserved, Unserved, and No Service BSLs

Source: FCC Broadband Data Collection BSL Service Status as of June 30, 2023

"Enforceable Funding Commitment", (EFC) for the purposes of BEAD is any "in progress" award that will build service of at least 100/20 to all locations by either a wireline cable or fiber connection, or a licensed fixed wireless connection. This includes a subset of state awards, all ARPA awards, all USDA Reconnect awards, RDOF, and E-ACAM.



Estimated Underserved, Unserved, and No Service locations without EFC



## **Wisconsin Broadband- Internet Service Providers**

11

#### Pepin County

FCC service as of December 31, 2022

ISP ▲

Bug Tussel Wireless LLC CenturyLink (owned by Lumen) Consolidated Communications, Fidium Frontier Hiawatha Broadband Communications, Inc. LTD Broadband Ntec T-Mobile US United States Cellular Corporation Verizon West Wisconsin Telcom Cooperative, Inc.





#### Wisconsin Broadband Affordability- Plan Cost

'Broadband service' = an internet service with a minimum speed 100/20 Mbps

ISPs in Wisconsin: 126

ISPs in Pepin County : 11

State Minimum Broadband Monthly Price Range \$ 49.95 - \$ 156.50

State Average of Minimum Broadband Price/ Month \$64.85

WI Household (HH) Median Income \$67,080

> AFFORDABILITY CRITERIA: 1.17% of Household Income

HH annual income- range (\$)	Broadband Plan* monthly cost
less than \$15K	less than \$15
\$15K - \$24K	\$15 - \$24
\$25K - \$39K	\$25 - \$38
\$40K - \$54K	\$39 - \$52
\$55K - \$69K	\$53 - \$67
\$70K - \$84K	\$68 - \$81
\$85K - \$99K	\$82 - \$96
\$100K - \$150K	\$97 - \$146
\$150K+	\$147+

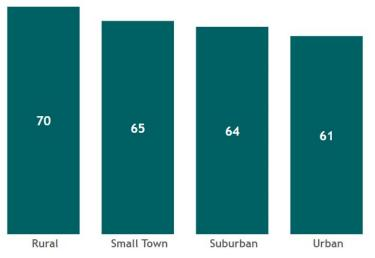
\* Broadband plan: is a plan providing internet service of a minimum speed of 100/20Mbps

The commonly accepted Broadband cost-burden threshold's income (see worldwide affordability target by 2025)





WI Average Minimum Broadband Price Month (in \$) by Urbanicity



Source: Service offerings from ISPs representing 2,200 price offerings across all counties.

# **Pepin County**

Average of Minimum Broadband Price/ Month

\$ <mark>56.9</mark>4

Pepin County

Household (HH) Median Income

\$ 58,750

Wisconsin HHs: 2,401,818

Pepin County HHs: 3,127