Wisconsin Broadband Access- Serviceable Locations (BSL)

Jackson County

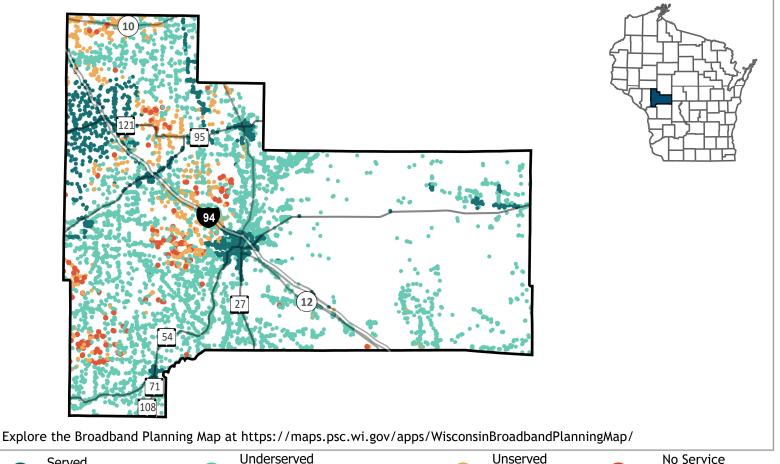


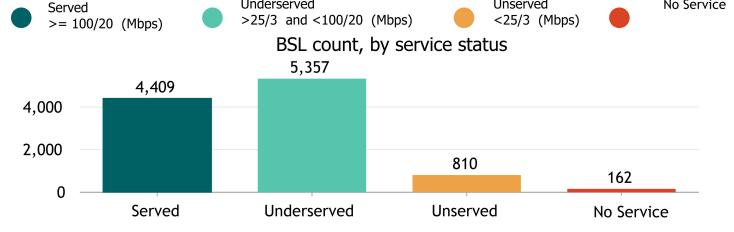
Total BSLs 10,738

Underserved, Unserved and No Service Count

6,329



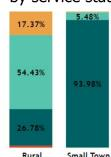


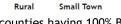


"Broadband service' = an internet service with a minimum speed 100/20 Mbps



% of BSLs, by urbanicity type, by service status







Wisconsin Broadband- Enforceable Funding Commitment

Jackson County



10,738

Count of Total BSLs

6,329

Count of Underserved, Unserved, and No Service BSLs

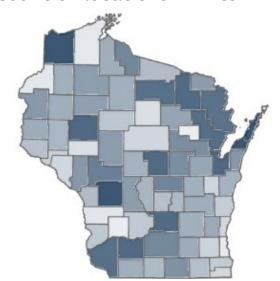
Source: FCC Broadband Data Collection BSL Service Status as of June 30, 2023

"Enforceable Funding Commitment", (EFC) for the purposes of BEAD is any "in progress" award that will build service of at least 100/20 to all locations by either a wireline cable or fiber connection, or a licensed fixed wireless connection. This includes a subset of state awards, all ARPA awards, all USDA Reconnect awards, RDOF, and E-ACAM.

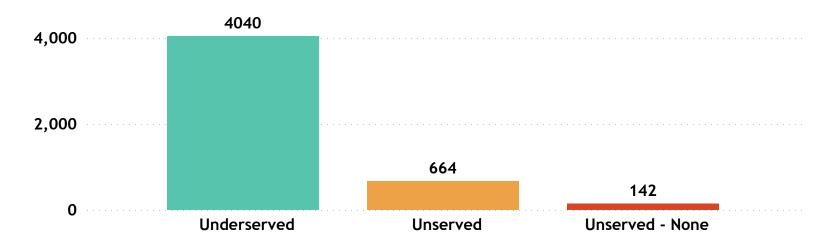
Estimated Underserved,
Unserved and No Service
Locations without
Enforceable Funding
Commitment

4.846

Estimated Underserved, Unserved and No Service Locations without EFC (count of locations min to max)



Estimated Underserved, Unserved, and No Service locations without EFC







Wisconsin Broadband- Internet Service Providers

Jackson County

FCC service as of December 31, 2022

ISF

Brightspeed

Bug Tussel Wireless LLC

CenturyLink (owned by Lumen)

Charter Communications Inc

Consolidated Communications, Fidium

TCC - Tri-County Communications

Cooperative Inc

TCC - Tri-County Telcom Inc

TDS Telecom

T-Mobile US

United States Cellular Corporation

Verizon

11





Wisconsin Broadband Affordability- Plan Cost

'Broadband service' = an internet service with a minimum speed 100/20 Mbps

ISPs in Wisconsin: 126

ISPs in Jackson County: 11

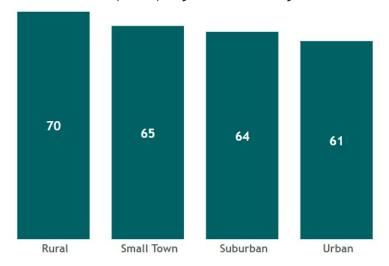
State Minimum Broadband Monthly Price Range \$ 49.95 - \$ 156.50

State Average of Minimum Broadband Price/ Month \$64.85

WI Household (HH) Median Income \$67,080

AFFORDABILITY CRITERIA: 1.17% of Household Income

WI Average Minimum Broadband Price/ Month (in \$) by Urbanicity



Source: Service offerings from ISPs representing 2,200 price offerings across all counties.

HH annual incomerange (\$)	Broadband Plan* monthly cost
less than \$15K	less than \$15
\$15K - \$24K	\$15 - \$24
\$25K - \$39K	\$25 - \$38
\$40K - \$54K	\$39 - \$52
\$55K - \$69K	\$53 - \$67
\$70K - \$84K	\$68 - \$81
\$85K - \$99K	\$82 - \$96
\$100K - \$150K	\$97 - \$146
\$150K+	\$147+

^{*} Broadband plan: is a plan providing internet service of a minimum speed of 100/20Mbps

Jackson County

Average of Minimum Broadband Price/ Month

\$ 59.07

Jackson County

Household (HH) Median Income

\$ 55,228

Wisconsin HHs: 2,401,818

Jackson County HHs: 8,246

Source: ACS 5y 2017-2021





The commonly accepted Broadband cost-burden threshold's income (see worldwide affordability target by 2025)