Wisconsin Broadband Access- Serviceable Locations (BSL)

Green County

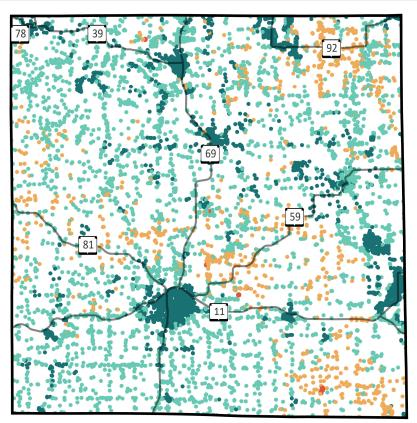


Total BSLs 16,275

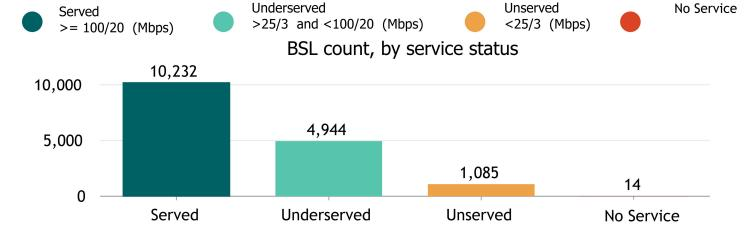
Underserved, Unserved and No Service Count

6,043

Source: FCC Broadband Data Collection BSL Service Status as of June 30, 2023



Explore the Broadband Planning Map at https://maps.psc.wi.gov/apps/WisconsinBroadbandPlanningMap/



"Broadband service' = an internet service with a minimum speed 100/20 Mbps



% of BSLs, by urbanicity type, by service status







Note: For counties having 100% BSL in the same urbanicity type only one bar is displayed.

Wisconsin Broadband- Enforceable Funding Commitment

Green County



16,275

Count of Total BSLs

6,043

Count of Underserved, Unserved, and No Service BSLs

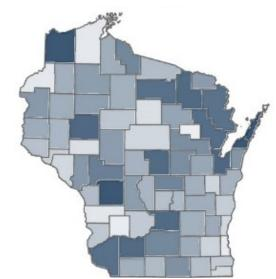
Source: FCC Broadband Data Collection BSL Service Status as of June 30, 2023

"Enforceable Funding Commitment", (EFC) for the purposes of BEAD is any "in progress" award that will build service of at least 100/20 to all locations by either a wireline cable or fiber connection, or a licensed fixed wireless connection. This includes a subset of state awards, all ARPA awards, all USDA Reconnect awards, RDOF, and E-ACAM.

Estimated Underserved,
Unserved and No Service
Locations without
Enforceable Funding
Commitment

2,332

Estimated Underserved, Unserved and No Service Locations without EFC (count of locations min to max)



Estimated Underserved, Unserved, and No Service locations without EFC

2,000

1,500

1,000

554

500

Underserved Unserved Unserved - None





Wisconsin Broadband- Internet Service Providers

Green County

FCC service as of December 31, 2022

ISP

AT&T Inc

Brightspeed

Bug Tussel Wireless LLC

CenturyLink (owned by Lumen)

Charter Communications Inc

Comelec Internet Services

Consolidated Communications, Fidium

Four Lakes Broadband

Frontier

Hoyos Consulting, LLC

JCWIFI.com

Jo-Carroll Energy, Inc. (NFP)

LiteWire

Mediacom Wisconsin LLC

Rise Broadband

TDS Telecom

T-Mobile US

United States Cellular Corporation

UpNetWI

Verizon

20





Wisconsin Broadband Affordability- Plan Cost

'Broadband service' = an internet service with a minimum speed 100/20 Mbps

ISPs in Wisconsin: 126

ISPs in Green County: 20

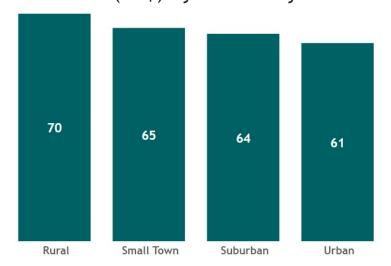
State Minimum Broadband Monthly Price Range \$ 49.95 - \$ 156.50

State Average of Minimum Broadband Price/ Month \$64.85

WI Household (HH) Median Income \$67,080

AFFORDABILITY CRITERIA: 1.17% of Household Income

WI Average Minimum Broadband Price/ Month (in \$) by Urbanicity



Source: Service offerings from ISPs representing 2,200 price offerings across all counties.

HH annual incomerange (\$)	Broadband Plan* monthly cost
less than \$15K	less than \$15
\$15K - \$24K	\$15 - \$24
\$25K - \$39K	\$25 - \$38
\$40K - \$54K	\$39 - \$52
\$55K - \$69K	\$53 - \$67
\$70K - \$84K	\$68 - \$81
\$85K - \$99K	\$82 - \$96
\$100K - \$150K	\$97 - \$146
\$150K+	\$147+

^{*} Broadband plan: is a plan providing internet service of a minimum speed of 100/20Mbps

Green County

Average of Minimum Broadband Price/ Month

\$ 60.90

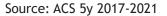
Green County

Household (HH) Median Income

\$ 66,212

Wisconsin HHs: 2,401,818

Green County HHs: 15,240







The commonly accepted Broadband cost-burden threshold's income (see worldwide affordability target by 2025)