Wisconsin Broadband Access- Serviceable Locations (BSL)

Florence County

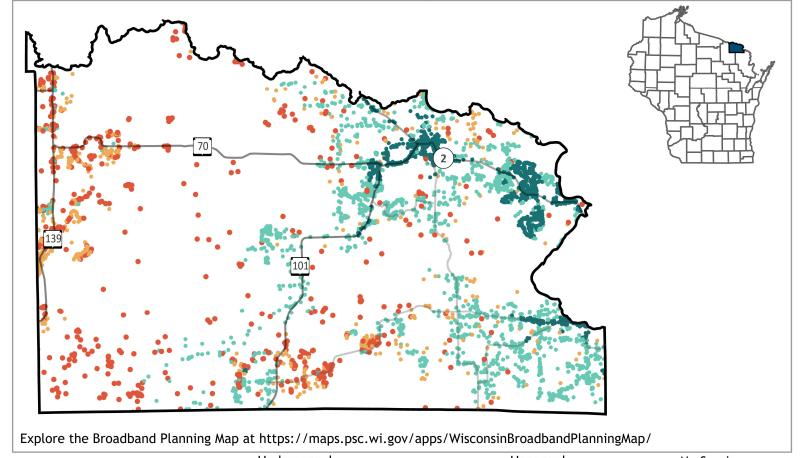


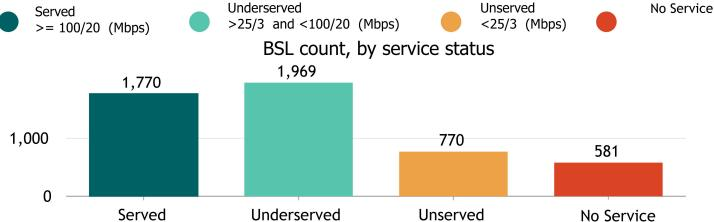
Total BSLs 5,090

Underserved, Unserved and No Service Count

3,320



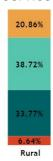




"Broadband service' = an internet service with a minimum speed 100/20 Mbps



% of BSLs, by urbanicity type, by service status







Note: For counties having 100% BSL in the same urbanicity type only one bar is displayed.

Wisconsin Broadband- Enforceable Funding Commitment

Florence County



5,090

Count of Total BSLs

3,320

Count of Underserved, Unserved, and No Service BSLs

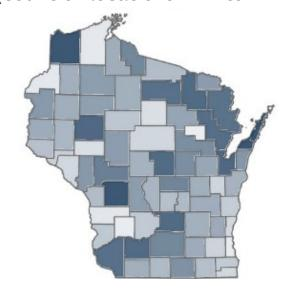
Source: FCC Broadband Data Collection BSL Service Status as of June 30, 2023

"Enforceable Funding Commitment", (EFC) for the purposes of BEAD is any "in progress" award that will build service of at least 100/20 to all locations by either a wireline cable or fiber connection, or a licensed fixed wireless connection. This includes a subset of state awards, all ARPA awards, all USDA Reconnect awards, RDOF, and E-ACAM.

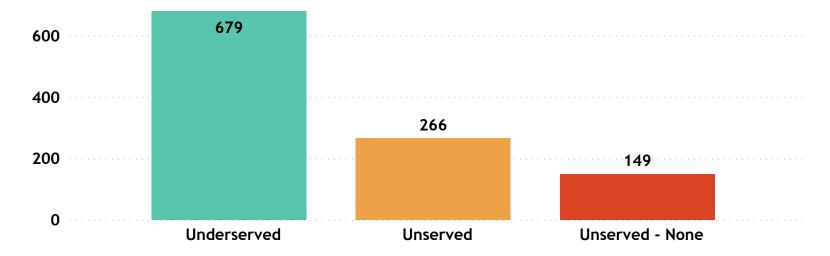
Estimated Underserved,
Unserved and No Service
Locations without
Enforceable Funding
Commitment

1,094

Estimated Underserved, Unserved and No Service Locations without EFC (count of locations min to max)



Estimated Underserved, Unserved, and No Service locations without EFC







Wisconsin Broadband- Internet Service Providers

Florence County

FCC service as of December 31, 2022

ISP

Brightspeed

Bug Tussel Wireless LLC

CenturyLink (Owned by Lumen)

Charter Communications Inc

Fast Air Internet Inc

Northwoods Connect (Owned by Bug Tussel Wireless LLC)

Nsight Telservices

Peninsula Fiber Network

T-Mobile US





9

Wisconsin Broadband Affordability- Plan Cost

'Broadband service' = an internet service with a minimum speed 100/20 Mbps

ISPs in Wisconsin: 126

ISPs in Florence County: 9

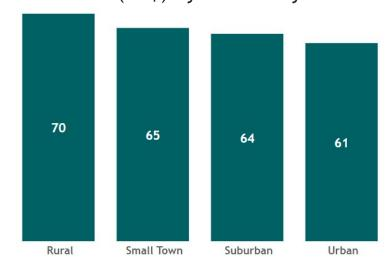
State Minimum Broadband Monthly Price Range \$ 49.95 - \$ 156.50

State Average of Minimum Broadband Price/ Month \$64.85

WI Household (HH) Median Income \$67,080

AFFORDABILITY CRITERIA: 1.17% of Household Income

WI Average Minimum Broadband Price/ Month (in \$) by Urbanicity



Source: Service offerings from ISPs representing 2,200 price offerings across all counties.

| HH annual incomerange (\$) | Broadband Plan* monthly cost |
|----------------------------|------------------------------|
| less than \$15K | less than \$15 |
| \$15K - \$24K | \$15 - \$24 |
| \$25K - \$39K | \$25 - \$38 |
| \$40K - \$54K | \$39 - \$52 |
| \$55K - \$69K | \$53 - \$67 |
| \$70K - \$84K | \$68 - \$81 |
| \$85K - \$99K | \$82 - \$96 |
| \$100K - \$150K | \$97 - \$146 |
| \$150K+ | \$147+ |

^{*} Broadband plan: is a plan providing internet service of a minimum speed of 100/20Mbps

The commonly accepted Broadband cost-burden threshold's income (see worldwide affordability target by 2025)

Florence County

Average of Minimum Broadband Price/ Month

\$ 66.05

Florence County

Household (HH) Median Income

\$ 50,821

Wisconsin HHs: 2,401,818

Florence County HHs: 2,038

