# Wisconsin Broadband Access- Serviceable Locations (BSL)

# **Crawford County**

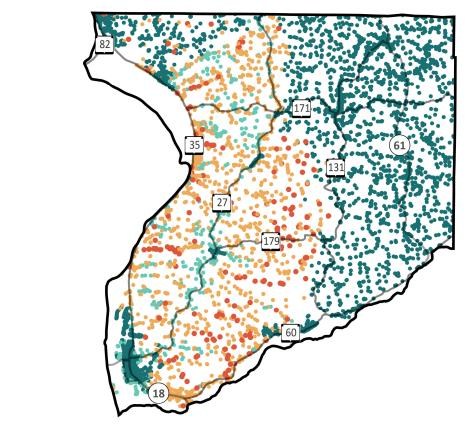


Total BSLs 9,394

Underserved, Unserved and No Service Count

2,568

Source: FCC Broadband Data Collection BSL Service Status as of June 30, 2023

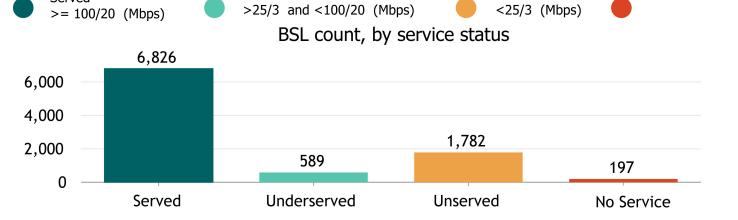


Count

No Service

Explore the Broadband Planning Map at https://maps.psc.wi.gov/apps/WisconsinBroadbandPlanningMap/

Underserved



"Broadband service' = an internet service with a minimum speed 100/20 Mbps



% of BSLs, by urbanicity type, by service status

Unserved





Served



Note: For counties having 100% BSL in the same urbanicity type only one bar is displayed.

#### Wisconsin Broadband- Enforceable Funding Commitment

#### **Crawford County**



9,394

Count of Total BSLs

2,568

Count of Underserved, Unserved, and No Service BSLs

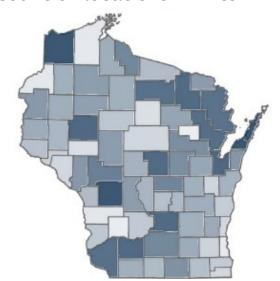
Source: FCC Broadband Data Collection BSL Service Status as of June 30, 2023

"Enforceable Funding Commitment", (EFC) for the purposes of BEAD is any "in progress" award that will build service of at least 100/20 to all locations by either a wireline cable or fiber connection, or a licensed fixed wireless connection. This includes a subset of state awards, all ARPA awards, all USDA Reconnect awards, RDOF, and E-ACAM.

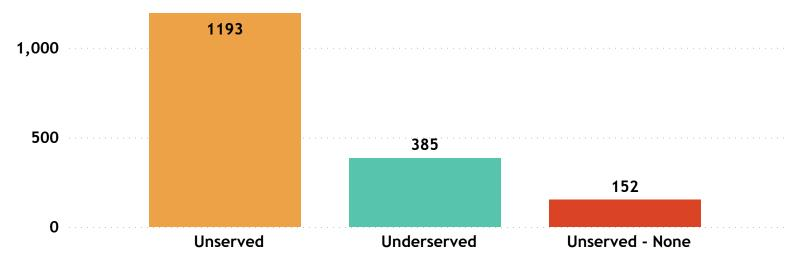
Estimated Underserved,
Unserved and No Service
Locations without
Enforceable Funding
Commitment

1,730

Estimated Underserved, Unserved and No Service Locations without EFC (count of locations min to max)



Estimated Underserved, Unserved, and No Service locations without EFC







# **Wisconsin Broadband- Internet Service Providers**

# **Crawford County**

FCC service as of December 31, 2022

ISF

Brightspeed

**Bug Tussel Wireless LLC** 

CenturyLink (owned by Lumen)

Mediacom Wisconsin LLC

Northeast Iowa Telephone Company

Richland-Grant Telephone Company

TDS Telecom

T-Mobile US

United States Cellular Corporation

Verizon

**Vernon Communications** 





11

#### Wisconsin Broadband Affordability- Plan Cost

'Broadband service' = an internet service with a minimum speed 100/20 Mbps

ISPs in Wisconsin: 126

ISPs in Crawford County: 11

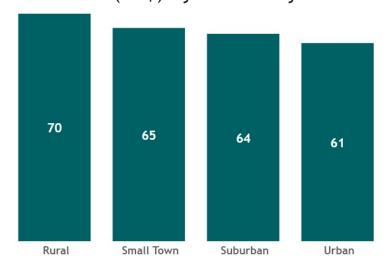
State Minimum Broadband Monthly Price Range \$ 49.95 - \$ 156.50

State Average of Minimum Broadband Price/ Month \$64.85

WI Household (HH) Median Income \$67,080

# AFFORDABILITY CRITERIA: 1.17% of Household Income

WI Average Minimum Broadband Price/ Month (in \$) by Urbanicity



Source: Service offerings from ISPs representing 2,200 price offerings across all counties.

less than \$15K less than \$15 \$15K - \$24K \$15 - \$24 \$25K - \$39K \$25 - \$38 \$40K - \$54K \$39 - \$52 \$55K - \$69K \$53 - \$67 \$70K - \$84K \$68 - \$81 \$85K - \$99K \$82 - \$96 \$100K - \$150K \$97 - \$146 \$150K+ \$147+	HH annual incomerange (\$)	Broadband Plan* monthly cost
\$25K - \$39K \$25 - \$38 \$40K - \$54K \$39 - \$52 \$55K - \$69K \$53 - \$67 \$70K - \$84K \$68 - \$81 \$85K - \$99K \$82 - \$96 \$100K - \$150K \$97 - \$146	less than \$15K	less than \$15
\$40K - \$54K       \$39 - \$52         \$55K - \$69K       \$53 - \$67         \$70K - \$84K       \$68 - \$81         \$85K - \$99K       \$82 - \$96         \$100K - \$150K       \$97 - \$146	\$15K - \$24K	\$15 - \$24
\$55K - \$69K	\$25K - \$39K	\$25 - \$38
\$70K - \$84K \$68 - \$81 \$85K - \$99K \$82 - \$96 \$100K - \$150K \$97 - \$146	\$40K - \$54K	\$39 - \$52
\$85K - \$99K \$82 - \$96 \$100K - \$150K \$97 - \$146	\$55K - \$69K	\$53 - \$67
\$100K - \$150K \$97 - \$146	\$70K - \$84K	\$68 - \$81
	\$85K - \$99K	\$82 - \$96
\$150K+ \$147+	\$100K - \$150K	\$97 - \$146
	\$150K+	\$147+

<sup>\*</sup> Broadband plan: is a plan providing internet service of a minimum speed of 100/20Mbps

### **Crawford County**

Average of Minimum Broadband Price/ Month

\$ 68.63

#### **Crawford County**

Household (HH) Median Income

\$ 51,218

Wisconsin HHs: 2,401,818

Crawford County HHs: 6,676

Source: ACS 5y 2017-2021





The commonly accepted Broadband cost-burden threshold's income (see worldwide affordability target by 2025)