Wisconsin Broadband Access- Serviceable Locations (BSL)

Burnett County

Served

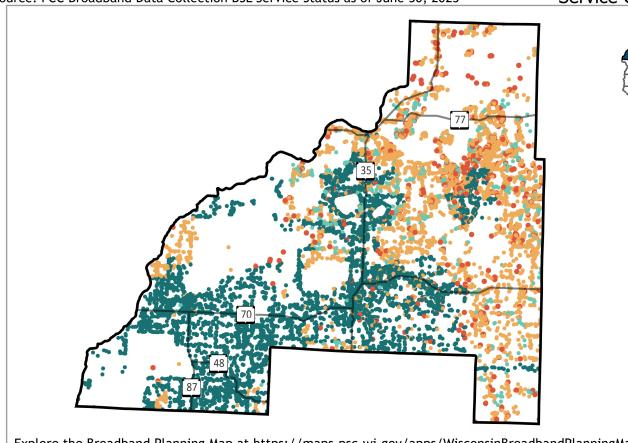


Total BSLs 15,384

Underserved, Unserved and No Service Count

6,960

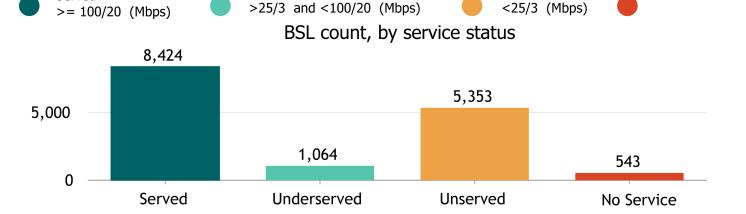
Source: FCC Broadband Data Collection BSL Service Status as of June 30, 2023



No Service

Explore the Broadband Planning Map at https://maps.psc.wi.gov/apps/WisconsinBroadbandPlanningMap/

Underserved

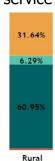


"Broadband service' = an internet service with a minimum speed 100/20 Mbps



% of BSLs, by urbanicity type, by service status

Unserved







Wisconsin Broadband- Enforceable Funding Commitment

Burnett County



15,384

Count of Total BSLs

6,960

Count of Underserved, Unserved, and No Service BSLs

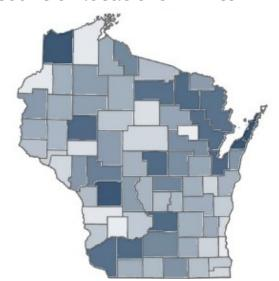
Source: FCC Broadband Data Collection BSL Service Status as of June 30, 2023

"Enforceable Funding Commitment", (EFC) for the purposes of BEAD is any "in progress" award that will build service of at least 100/20 to all locations by either a wireline cable or fiber connection, or a licensed fixed wireless connection. This includes a subset of state awards, all ARPA awards, all USDA Reconnect awards, RDOF, and E-ACAM.

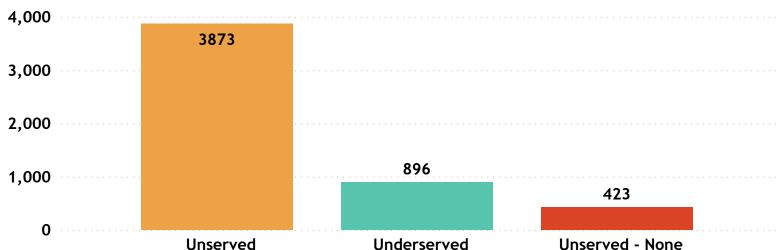
Estimated Underserved,
Unserved and No Service
Locations without
Enforceable Funding
Commitment

5,192

Estimated Underserved, Unserved and No Service Locations without EFC (count of locations min to max)



Estimated Underserved, Unserved, and No Service locations without EFC







Wisconsin Broadband- Internet Service Providers

Burnett County

FCC service as of December 31, 2022

ISF

Brightspeed

CenturyLink (owned by Lumen)

Consolidated Communications, Fidium

Farmers Independent Telephone Company

Lakeland Communications Group, LLC dba Lakeland Communications

Siren Telephone Company

Starwire Technologies

T-Mobile US

Verizon





9

Wisconsin Broadband Affordability- Plan Cost

'Broadband service' = an internet service with a minimum speed 100/20 Mbps

ISPs in Wisconsin: 126

ISPs in Burnett County: 9

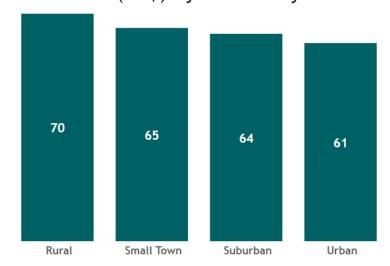
State Minimum Broadband Monthly Price Range \$ 49.95 - \$ 156.50

State Average of Minimum Broadband Price/ Month \$64.85

WI Household (HH) Median Income \$67,080

AFFORDABILITY CRITERIA: 1.17% of Household Income

WI Average Minimum Broadband Price/ Month (in \$) by Urbanicity



Source: Service offerings from ISPs representing 2,200 price offerings across all counties.

HH annual incomerange (\$)	Broadband Plan* monthly cost
less than \$15K	less than \$15
\$15K - \$24K	\$15 - \$24
\$25K - \$39K	\$25 - \$38
\$40K - \$54K	\$39 - \$52
\$55K - \$69K	\$53 - \$67
\$70K - \$84K	\$68 - \$81
\$85K - \$99K	\$82 - \$96
\$100K - \$150K	\$97 - \$146
\$150K+	\$147+

^{*} Broadband plan: is a plan providing internet service of a minimum speed of 100/20Mbps

The commonly accepted Broadband cost-burden threshold's income (see worldwide affordability target by 2025)

Burnett County

Average of Minimum Broadband Price/ Month

\$ 104.18

Burnett County

Household (HH) Median Income

\$ 53,555

Wisconsin HHs: 2,401,818

Burnett County HHs: 7,242

Source: ACS 5y 2017-2021



